

SIMULTANEOUS 5-AXIS HORIZONTAL MACHINING CENTER WITH LARGE TILTING TABLE

HFP

1540






HFP 1540

For machining large complex Aluminum aerospace parts, the HFP1540 maximizes productivity by using a high-speed universal head and a high-efficiency chip removal system. The machine's rigid structure ensures stability and accuracy over long machining runs, and its tilting table and pallet changer deliver the ultimate in productivity and flexibility.





The HFP 1540 features a high-speed universal head designed for machining large aerospace components.



HIGH SPEED & PRODUCTIVITY

- 30000 r/min

- 75kW (100.6 Hp)

• High-speed universal head

• Integrated frame

• Table size : 4000 x 1500 mm (157.5 x 59.1 inch)

LARGER CAPACITY

CHIP DISPOSAL SOLUTION

- Coolant Tank: 1500 liter (396.3 gallon)
- Paper filter: 30 micron
- SCRAPER TYPE CHIP CONVEYOR
 - Width: 700 mm (27.6 inch)
 - Max. Removal Capacity 7000cm³/min (427.2 inch³/min)

BASIC STRUCTURE

The integrated structure maximizes the machine's stability and helps deliver high geometric accuracies.

Travel distance

4200 mm

165.4 inch

YAXIS **1600** mm

63.0 inch

z axis **550** mm

21.7 inch

Rapid traverse rate

x axis 60 m/min

2362.2 ipm

YAXIS 40 m/min

1574.8 ipm

z axis 60 m/min

2362.2 ipm

Table

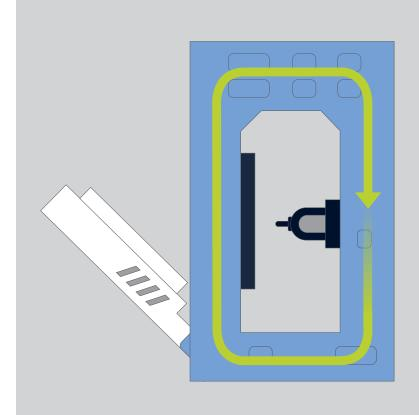
Wide machining area with large tilting table

Table size

4000 x 1500 mm 157.5 x 59.1 inch

Max. weight on table

3000 kg 6613.8 lb





HFP1540 operation package

- Post Processor development and inclusion
 Development and inclusion of a specific Post Processor to enable accurate and time-saving offline part program generation.
- Simulation machine file
 Provides process verification before machining operations begin
- Tolerance function
 Optimizes the machining process by allowing customers to select from 6 levels of tolerance required for specific machining operations.

SPINDLE

The high-speed universal head optimises performance for machining complex aerospace parts.

Max. spindle speed

30000 r/min

Max. spindle motor power

75 kW 100.6 Hp

Tool shank

HSK A63

A-axis tilting angle

+105~-105

Magazine

Servo tool magazine for high productivity and reliability

Servo magazine

60 ea

90 / 120 ea option

Drum chip conveyor


High-speed conveyor maximizes chip removal


Chip conveyor width


700 mm 27.6 inch

Max. removal capacity

7000 cm³/min 427.2 inch







STANDARD | OPTIONAL SPECIFICATIONS

A range of options is available to suit individual requirements.

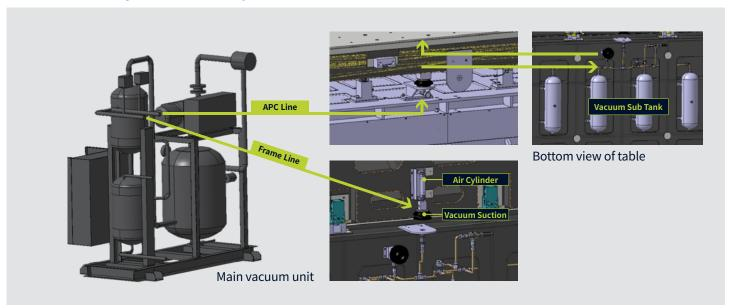
Description	Features	Features	
Spindle	HSK-A63 SPINDLE 30K	HSK-A63 SPINDLE 30K	
Spindle	Through spindle coolant ready	Through spindle coolant ready	
Table	1500 x 4000 mm (59.1 x 157.5 inch)	1500 x 4000 mm (59.1 x 157.5 inch)	
ATC & magazine	Taul managina annagih .	60 Pots	•
	Tool magazine capacity	90 / 120 Pots	0
NC	SIEMENS 840D + 19" SCREEN	SIEMENS 840D + 19" SCREEN	
rd	Scale feedback system	Scale feedback system	
Feed	B/S SHAFT COOLING	B/S SHAFT COOLING	
	Flood coolant	Flood coolant	
	Through spindle coolant	70 Bar	•
Coolant	Oil mist collector	Oil mist collector	
	Coolant chiller	Coolant chiller	
	Coolant level switch : Sensing level - Low / F	Coolant level switch : Sensing level - Low / High	
Electric & sofeware	MPG DISPLAY TYPE	MPG DISPLAY TYPE	
	Thermal compensation	Thermal compensation	
	IKC (Intelligent kinematic compensation)	S/W+RECEIVER	•
	Tool measuring system	NC4	0
Measuring system		RMP 60	•
	Work measuring system	RMP 600	0
Chop disposal	Paper filter	Paper filter	
	Air blow	Air blow	
	Shower coolant	Shower coolant Shower coolant	
ETC	APC		0
	Vacuum supply system		•
	Leveling block & anchoring bolts		•
	Spindle monitoring system (15 inch)		0
	HFP operation package	HFP operation package	
	nut more about specifications and options		Standard Ontional v Not applicable

^{*} Please contact DN Solutions to find put more about specifications and options

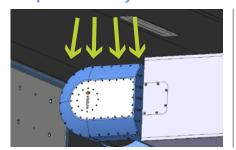
[•] Standard O Optional x Not applicable

PERIPHERAL EQUIPMENT

Table vacuum system for workpieces



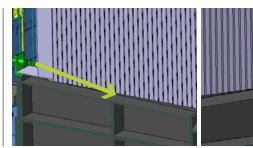
Chip removal system



Coolant shower above spindle head

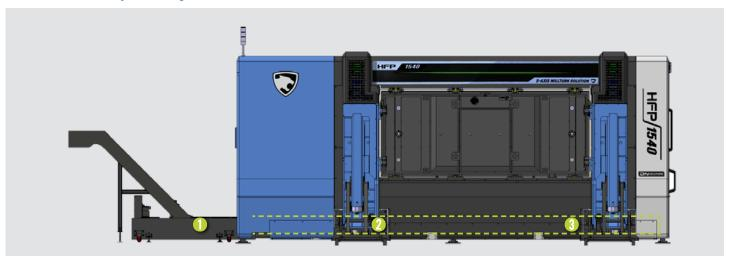


Coolant Gun



Coolant flushing at base of X axis chip cover

Detachable chip conveyor



- The chip conveyor can be separated into 3 discrete pieces as shown above.
- When cleaning the chip conveyor, it is possible to use the vacuum to remove coolant after dismantling section # (1) and opening the top cover.

CONVENIENT OPERATION

SIEMENS 840D


19" screen + new operation panel

The newly-designed operation panel improves the customer convenience by incorporating and using common-design buttons and layouts, and includes the familiar QWERTY keyboard for fast and easy operation.

- 19" display
- 10MB high capacity user memory
- USB & ethernet (standard)
- OWERTY keyboard (standard)
- High-speed calculation and simulation can be fulfilled by improved processor functionality



Conversational convenient function



Simulation and machining contour monitoring



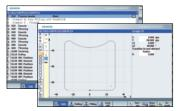
5-axis kinematic measuring cycles



Smart function



3D collision avoidance and collision avoidance ECO



Shop mill part programming

NUMERIC CONTROL SPECIFICATIONS

SIEMENS

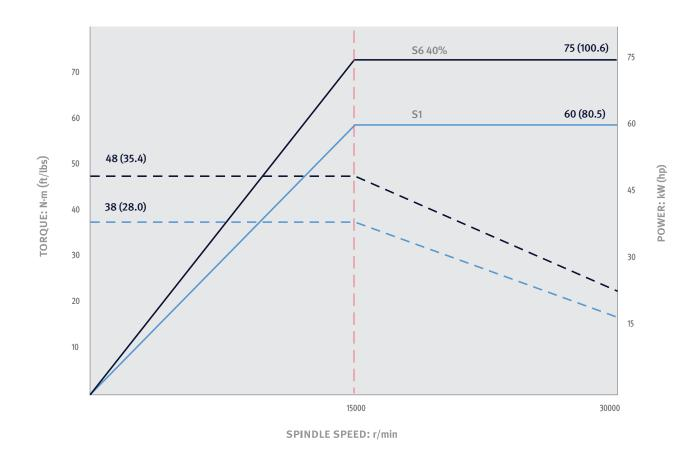
			S840Dsl
	Item	Specifications	HFP 1540
Controlled axis	Controlled axes	5 axes	•
	Simultaneously controlled axes	5 axes	•
Data inmut/autmut	Memory card input/output	(Local drive)	•
Data input/output	USB memory input/output		•
Interface function	Ethernet	(X130)	•
Omenation	On network drive	(without EES option, Extcall)	•
Operation	On USB storage medium, e.g. memory stick	(without EES option, Extcall)	•
Due avere in most	Workpiece coordinate system	G54 - G57	•
Program input	Addition of workpiece coordinate system	G505 - G599	•
	Advanced surface		0
Interpolation & feed function	Top surface		•
•	Look ahead number of block	S/W version 4.8	1000
	3D simulation, finished part		•
Dua ana manaina 0 a ditina fina atian	Simultaneous recording		•
Programming & editing function	Measure kinematics		•
	DXF Reader for PC integrated in SINUMERIK Operate		0
Operation guidance function	ShopMill		•
Operation guidance function	EZ Work		•
Setting and display	Operation via a VNC viewer		•
Network	MTConnect		0
Network	OPCUA		0
	15.6" color display with touch screen		Х
Etc. function	19" color display without touch screen		•
	21.5" color display with touch screen		0
	CNC user memory	10 MB	•
	Expansion by increments	2~12 MB	0
	Collision avoidance		•
	Collision avoidance ECO (machine, working area)		X

POWER | TORQUE

SIEMENS

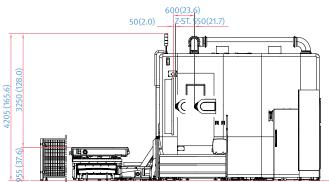
30000 r/min Built-in

MAX. SPINDLE SPEED	30000 r/min
MAX. SPINDLE TORQUE	48 N⋅m 35.4 ft-lbs
MAX. SPINDLE POWER	75 kW 100.6 Hp

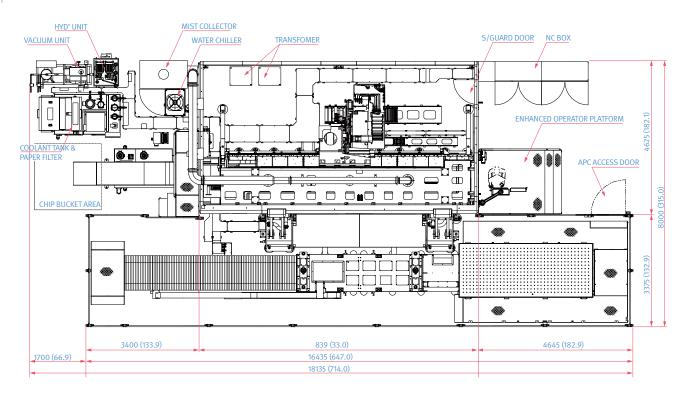


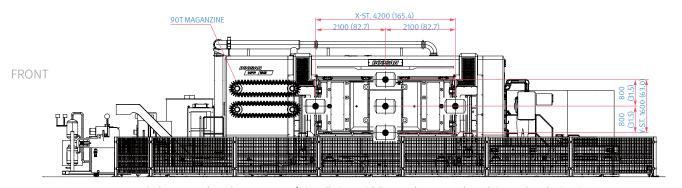
DIMENSIONS

SIDE Units: mm (inch)



TOP

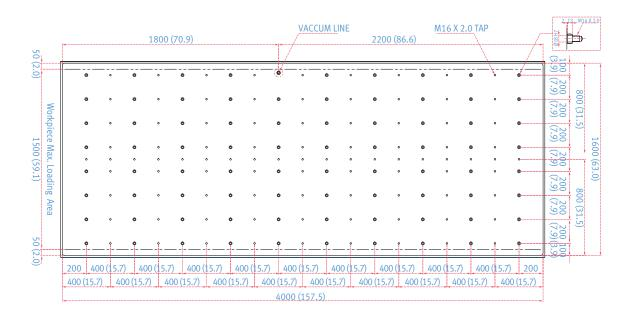




* Please comply with our company's installation guideline, such as ground condition and anchoring, in order to achieve the maximum precision and performance of the machine.

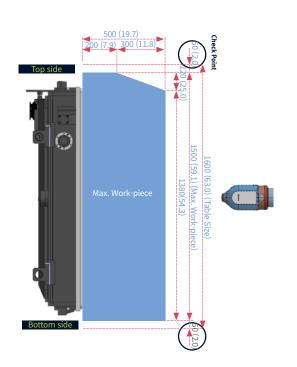
DIMENSIONS

TABLE Units: mm (inch)

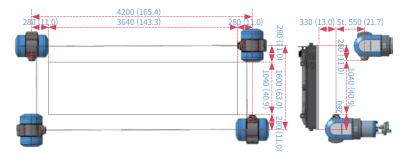


MAX. CUTTING AREA

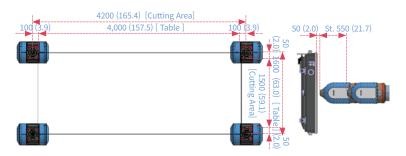
TOOL INTERFERENCE DIAGRAM



INTERFERENCE AREA (A-AXIS 90DEGREE)



INTERFERENCE (A-AXIS ODEGREE)



MACHINE SPECIFICATIONS

Description			Unit	HFP 1540
	Travel distance	X axis	mm (inch)	4200 (165.4)
		Y axis	mm (inch)	1600 (63.0)
Travels		Z axis	mm (inch)	550 (21.7)
	Distance from spindle nose to table surface		mm (inch)	50 ~ 600 (2.0 ~ 23.6)
	Table size		mm (inch)	4000 x 1500 (157.5 x 59.1)
Table	TAP SIZE x PITCH		mm (inch)	M16 x 200 (M0.6 x 7.9)
	Table loading capacity		kg (lb)	3000 (6613.8)
	Max. spindle speed		r/min	30000
	Max. Spindle power		kW (Hp)	75 (100.6)
Spindle	Max. spindle torque		N∙m (ft-lbs)	48 (35.4)
	A-axis angle		deg	± 105
	C-axis angle		deg	± 360
	Rapid traverse rate	X axis	m/min (ipm)	60 (2362.2)
Feedrates		Y axis	m/min (ipm)	40 (1574.8)
		Z axis	m/min (ipm)	60 (2362.2)
	Type of tool shank	Tool shank	-	HSK-A63
	Tool storage capa.		ea	60 {90, 120}
Automotic to all about any	Max. tool diameter	Continous	mm (inch)	80 (3.1)
Automatic tool changer	Max. tool length		mm (inch)	300 (11.8)
	Max. tool weight		kg (lb)	4.5 (9.9)
	Tool change time (Tool-to-tool)		sec	6
	Height		mm (inch)	4205 (165.6)
Machine dimensions	Length		mm (inch)	8000 (315.0)
machine dimensions	Width		mm (inch)	18135 (714.0)
	Weight		kg (lb)	74200 (163580.6)
Contrel	NC system		-	SIEMENS S840D

WHY 5-AXIS MACHINING?

Single setup efficiency

5-axis machining allows you to approach the workpiece from all angles, with complete access to five sides of the part in a single setup. This reduces the overall number of part setups compared to traditional machining, which minimizes machine downtime and maximizes chip making time.



Improved part accuracy

When making parts with multi-sided features using traditional 3-axis machining, multiple part setups are required. This means new inaccuracies can arise each time the workpiece is repositioned. 5-axis machining eliminates stacked tolerances and improves overall part dimensional accuracy.

Extended machine shop capability

DN Solutions 5-axis machines open up new doors for your machine shop. The increased efficiency will make you instantly more competitive, and full 5-axis machining capabilities give you the opportunity to quote on jobs that previously weren't possible. So, what are you going to make today?



"Compared with similar machines from Japan or Europe, DN Solutions has the same level of precision and quality at a better value for money."

- OMGM Group, Italy

"Our DN Solutions 5-axis is making complex, high precision parts for aerospace and defense. Cycle times have been reduced dramatically."

- Aerotech Precision Manufacturing, Great Britain

WHY DN SOLUTIONS

The DN Solutions promise, MACHINE GREATNESS, has two important meanings. The first is simple: DN Solutions makes great machines. The second is a challenge to our end-users. With a product line that is this comprehensive, accurate and reliable, we equip our customers to machine greatness. The big question: **Why should you choose DN Solutions over other options?**

Here's why…



WHAT YOU MAKE AND HOW YOU MAKE IT MATTERS—SO MAKE IT GREAT WITH DN SOLUTIONS.

UNBEATABLE MACHINES

You won't find a more comprehensive range or a better combination of value, performance and reliability anywhere else.

ROBUST PRODUCT LINE

We offer an impressive range of machine models and hundreds of configurations. Whatever your machining needs and requirements, there's a DN Solutions for you.

READILY AVAILABLE - ANYWHERE IN THE WORLD

Machining centres (including 5-axis machines), lathes, multi-tasking turning centres and mill-turn machines, and horizontal borers with best-in-class specifications are all available…ready to install.

EXPERT SERVICE

Our dedicated, experienced and knowledgeable team is totally committed to improving your productivity, growth and success.

RESPONDING TO CUSTOMERS ANYTIME, ANYWHERE

DN Solutions Global Network

DN Solutions provides systems-based professional support services, before and after the machine tool sale, by responding quickly and efficiently to customers. By supplying spare parts, product training, field service and technical support, we provide the expert care, attention and assistance our customers expect from a market leader.

Global sales a	and service support network	51	Technical centers Technical center, Sales support, Service support, Parts support
4	Corporations	200	Service posts
156	Dealer networks	3	Factories



CUSTOMER SUPPORT AND SERVICES

We're there for you whenever you need us.

We help our customers operate at maximum efficiency by providing them with a range of tried, tested and trusted services - from pre-sales consultancy to post-sales support.



Field services

- On-site service
- · Machine installation and testing
- Scheduled preventive maintenance
- Machine repair service



Parts supply

- Supplying a wide range of original DN Solutions spare parts
- · Parts repair service



Training

- Programming, machine setup and operation
- Electrical and mechanical maintenance
- Applications engineering



Technical support

- Supports machining methods and technology
- Responds to technical queries
- · Provides technical consultancy





Head Office





DN Solutions Europe Emdener Strasse 24, D-41540 Dormagen, Germany Tel: +49-2133-5067-100 Fax: +49-2133-5067-111

DN Solutions India

No.82, Jakkuar Village Yelahanka Hobil, Bangalore-560064 Tel: + 91-80-2205-6900 E-mail: india@dncompany.com

*DN Solutions China*Room 101,201,301, Building 39 Xinzhuan
Highway No.258 Songjiang District
China Shanghai (201612)

Tel: +86 21-5445-1155 Fax: +86 21-6405-1472

Sales inquiry

sales@dncompany.com

DN Solutions America

Tel +82-2-6972-0370/0350 Fax+82-2-6972-0400

19A Chapin Road, Pine Brook New Jersey 07058, United States

22F T Tower, 30, Sowol-ro 2-gil Jung-gu, Seoul, Korea, 04637

Tel: +1-973-618-2500 Fax:+1-973-618-2501

* For more details, please contact DN Solutions.

^{*} Specifications and information contained within this catalogue may be changed without prior notice.



dn-solutions.com